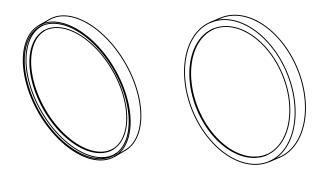
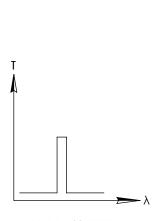
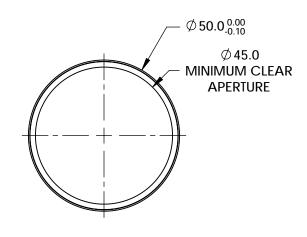
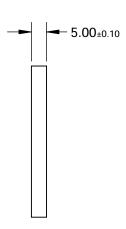
## FOR INFORMATION ONLY: DO NOT MANUFACTURE PARTS TO THIS DRAWING









BANDPASS FILTER
-----------------

REV. 001	VALUE
CENTER WAVELENGTH (CWL)	420 ± 2nm
FULL WIDTH HALF MAX (FWHM)	10 ± 2nm
MINIMUM TRANSMISSION	≥85%
BLOCKING	200 - 1200nm
SURFACE QUALITY	80-50
CONSTRUCTION	MOUNTED IN BLACK ANODIZED ALUMINUM RING
COATING TYPE	HARD COATED
DURABILITY	MIL-C-48497A, SECT. 3.4.1
ENVIRONMENTAL	MIL-STD-801F, SECT. 507.4

SPECIFICATIONS SUBJECT TO CHANGE WITHOUT NOTICE DIMENSIONS ARE FOR REFERENCE ONLY

		<b>Edmund Optics®</b>			
THIRD ANGLE PROJECTION TITLE OD4, Ø50mm, 420nm x 10nm, HC,		OD4, Ø50mm, 420nm x 10nm, HC, BP I	FILTER		
ALL DIMS IN	mm	DWG NO	65197	SHEET 1 OF 1	