## NOTES:

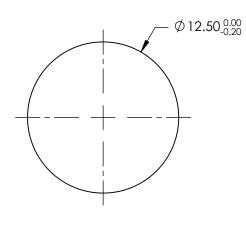
- SUBSTRATE UV GRADE FUSED SILICA
- 2. SURFACE S2 TO BE PARALLEL WITH SURFACE S1 TO WITHIN 5 ARCSEC
- 3. COATING (APPLY ACROSS COATING APERTURE)

PERFORMANCE SPECIFICATIONS @ 0° AOI T(AVG): >85% FROM 420 - 2000nm T(AVG): < 1% FROM 200 - 375nm T(ABS): = 50% @ 400nm

\$1: MULTILAYER DIELECTRIC COATING \$2: SINGLE LAYER MgF2

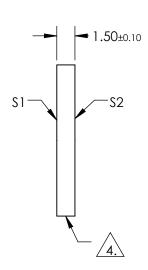
## 4. FINE GRIND SURFACE

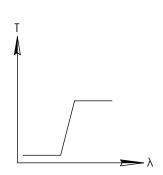
- 5. TRANSMITTED WAVEFRONT DISTORTION RMS@ 632.8nm ≤ 1/4 WAVE
- 6. ROHS COMPLIANT



FOR INFORMATION ONLY:

PARTS TO THIS DRAWING





LONGPASS FILTER

	\$1	\$2		
SHAPE	PLANO	PLANO		
SURFACE QUALITY	40-20	40-20		
CLEAR APERTURE	80%	80%		
COATING APERTURE	Ø11.00	Ø11.00		
BEVEL	PROTECTIVE AS NEEDED	PROTECTIVE AS NEEDED		

SPECIFICATIONS SUBJECT TO CHANGE WITHOUT NOTICE DIMENSIONS ARE FOR REFERENCE ONLY

			<b>Edmund Optics</b> ®		
THIRD ANGLE PROJECTION		TITLE	OD2, Ø12.5mm, 400nm LONGPASS FILTER		
	ALL DIMS IN	mm	DWG NO	49024	SHEET 1 OF 1