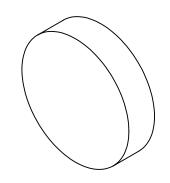
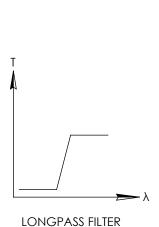
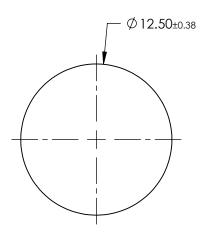
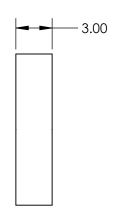
## FOR INFORMATION ONLY: DO NOT MANUFACTURE PARTS TO THIS DRAWING









	SPECIFICATIONS SUBJECT TO CHANGE WITHOUT NOTICE
	DIMENSIONS ARE FOR REFERENCE ONLY

REV. A	VALUE
SHAPE	PLANO
SPECTRAL TRANSMITTANCE $t_{\rm ip}$ (%)	97
PASSBAND LIMIT 1 $\lambda_{p1}$ (nm)	1200
CUT-OFF POSITION $\lambda_c$ (nm)	850±9
STOPBAND LIMIT $\lambda_s$ (nm)	700
WAVELENGTH	IR
BEVEL	PROTECTIVE AS NEEDED

				<b>Eamuna</b> Option	;S <sup>®</sup>
THIRD ANGLE PROJECTION		TITLE	Ø12.5mm, SCHOTT RG-850 LONGPASS FILTER		
	ALL DIMS IN	mm	DWG NO	54664	SHEET 1 OF 1