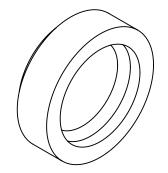
NOTES:

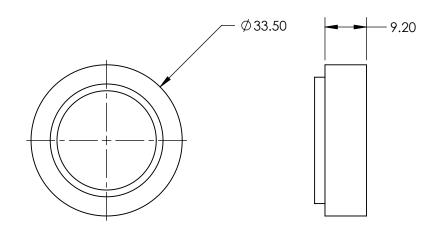
- SUBSTRATE
- 2. SURFACE S2 TO BE PARALLEL WITH SURFACE S1 TO WITHIN 5 arcsec

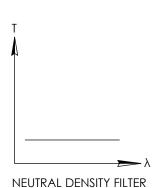
FOR INFORMATION ONLY: PARTS TO THIS DRAWING



- 4. POWER, IRREGULARITY, AND SURFACE QUALITY SPECIFICATIONS APPLY ACROSS CLEAR APERTURE
- 5. ROHS COMPLIANT







SPECIFICATIONS SUBJECT TO CHANGE WITHOUT NOTICE DIMENSIONS ARE FOR REFERENCE ONLY

1 OF 1

ŀ		\$1	\$2
	SHAPE	PLANO	PLANO
	CLEAR APERTURE	22	22
	COATING APERTURE	NON-REFLECTIVE ND	NON-REFLECTIVE ND
	BEVEL	PROTECTIVE AS NEEDED	PROTECTIVE AS NEEDED

			Eamuna Optics®
THIRD ANGLE PROJECTION	\rightarrow	TITLE	M30.5 x 0.5, OD 3, 700 - 1200nm NON- REFLECTIVE ND FILTER
ALL DIMS IN	mm	DWG NO	66748 SHEET