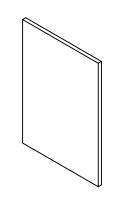
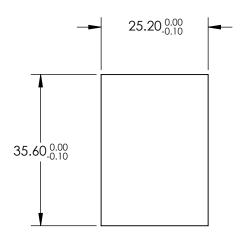
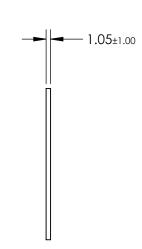
FOR INFORMATION ONLY: DO NOT MANUFACTURE PARTS TO THIS DRAWING







SPECIFICATIONS SUBJECT TO CHANGE WITHOUT NOTICE DIMENSIONS ARE FOR REFERENCE ONLY

SHAPE	\$1 PLANO	S2 PLANO			Of	Edmund Optics®)
SURFACE QUALITY REFLECTION WAVELENGTH TRANSMITTED WAVEFRONT RMS	60-40 375 - 414 484 - 504 & 566 - 586	60-40 375 - 414 484 - 504 & 566 - 586	THIRD ANGLE PROJECTION	\$	TITLE	25.2 x 35.6mm, 436 514 & 604nm, MULTI-EDG DICHROIC FILTER	Æ
BEVEL BEVEL	PROTECTED AS NEEDED	PROTECTED AS NEEDED	ALL DIMS IN	mm	DWG NO	87285 SHE 1 O	