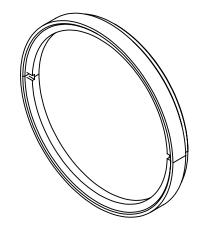
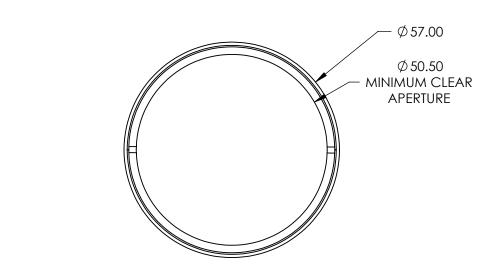
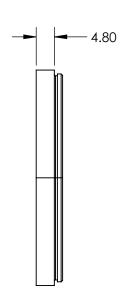
FOR INFORMATION ONLY: DO NOT MANUFACTURE PARTS TO THIS DRAWING







$A \wedge A$	(31	NG.	FΠ	TFR

REV. A	VALUE	
CENTER WAVELENGTH (CWL)	590 ± 2nm	
FULL WIDTH HALF MAX (FWHM)	78 ± 2nm	
AVERAGE TRANSMISSION (%)	≥90	
BLOCKING	200 - 1050	
SURFACE QUALITY	80-50	
CONSTRUCTION	MOUNTED IN BLACK ANODIZED ALUMINUM RI	
COATING TYPE	HARD COATED	
DURABILITY	MIL-C-48497A, SECT. 3.4.1	
ENVIRONMENTAL	MIL-STD-801F, SECT. 507.4	

SPECIFICATIONS SUBJECT TO CHANGE WITHOUT NOTICE DIMENSIONS ARE FOR REFERENCE ONLY



	THIRD ANGLE PROJECTION		TITLE	ORANGE M55.0 X 0.75 IMAGING FILTER	
1	ALL DIMS IN	mm	DWG NO	89811	SHEET 1 OF 1