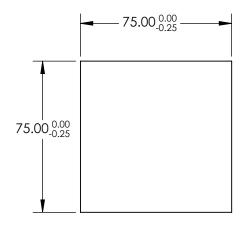
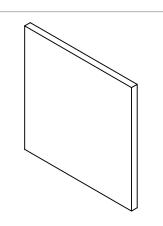
## NOTES:

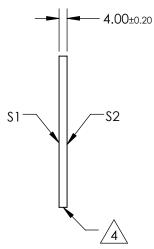
- 1. SUBSTRATE: N-BK7
- 2. S2 TO BE PARALLEL WITH S1 TO <1 ARCMIN
- 3. COATING (APPLY ACROSS CLEAR APERTURE) S1 & S2: R(AVG) ≤0.4% @ 425 - 675nm



5. Rohs Compliant







## FOR INFORMATION ONLY: DO NOT MANUFACTURE PARTS TO THIS DRAWING

SPECIFICATIONS SUBJECT TO CHANGE WITHOUT NOTICE DIMENSIONS ARE FOR REFERENCE ONLY

	\$1	S2
SHAPE	PLANO	PLANO
SURFACE QUALITY	60-40	60-40
CLEAR APERTURE	67.50 x 67.50	67.50 x 67.50
BEVEL	PROTECTIVE AS NEEDED	PROTECTIVE AS NEEDED

			<b>Edmund Option</b>		S®
	THIRD ANGLE PROJECTION	$\phi \Leftrightarrow$	TITLE	75mm SQ., 4mm THICK, VIS 0° COATE N-BK7 WINDOW	D λ/4
)	ALL DIMS IN	mm	DWG NO	37071	SHEET 1 OF 1