

# Product Highlights

- High-Intensity Illumination in a Compact Package
- Available in a broad range of wavelengths
- Washdown Version Available
- Convenient M4 T-Slot for Mounting



# General Specifications

Electrical Specifications	Color	24V Current	All Other Controls		
	470, 505, 530, WHI N/A 0.19		0.19 A Max		
	590, 625, 660, 730 N/A 0.7		0.18 A Max		
	850, 940 N/A		0.14 A Max		
	365, 375, 385, 395, 405, 455	N/A	0.13 A Max		
Normal Operating Temperature	0 - 60°C				
Weight	42g (1.48 oz)				
Standard Cable Information	2 M long -0/+150 mm (80" -0/+6") - 105°C rated PVC jacket, foil shield with drain.				
Photobiological Risk Factor	Exempt Applicable Wavelengths: 850, 940				
	Group 1 (Low Risk) Applicable Wavelengths: 455, 470, 505, 530, 590, 625, 660, 730,				
	WHI				
	Group 2 (Moderate Risk) Applicable Wavelengths: 365, 375, 385, 395, 405				
Compliance	CE, RoHS, IEC 62471				
IP Rating	TBD				
Lumen Maintenance	L70 = 50,000 Hours				

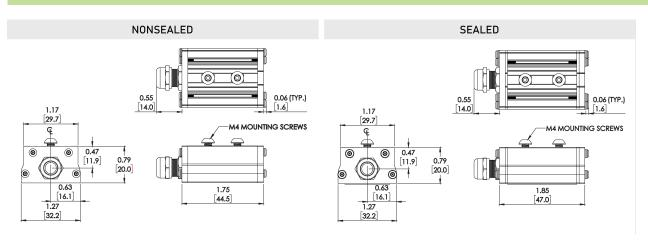
## Part Number Key

Model	-	Wavelength	Connector /Control	Washdown (Optional)	Diffuser (Optional)	-	Alternative Connector (Optional)
SL244	-	XXX	XXX	X	X	-	XXX
SL244	-	(UV) 365 (UV) 375 (UV) 385 (UV) 395 (VIOLET) 405 (ROYAL BLUE) 455 (BLUE) 470 (CYAN) 505 (GREEN) 530 (AMBER) 590 (RED ORANGE) 625 (RED) 660 (FAR RED) 730 (IR) 850 (IR) 940 (WHITE) WHI	C1 C5 Q4 IC I3 I3S	W	D <sup>2</sup>		M12 <sup>1</sup>

Ex: SL244-660I3D-M12 SL244-WHIC1

BUILD TO ORDER: SHIPS WITHIN 2 WEEKS

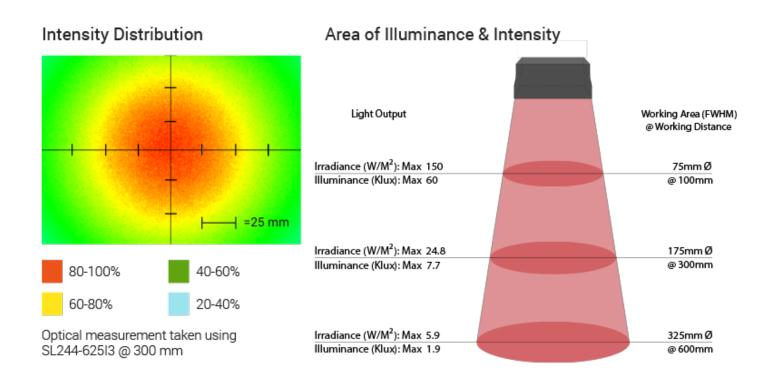
## Mechanical Specs



<sup>&</sup>lt;sup>1</sup> AVAILABLE WITH IC, I3, I3S, AND 24V

DIFFUSER NOT AVAILABLE WITH WAVELENGTHS OF 365, 375, 385, 395, AND 405

### Optical Specs



### Electrical Specs

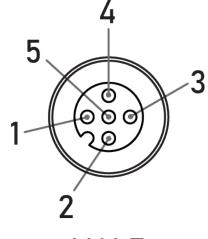
ICS 2 (IC)

PIN (M12)	FUNCTION	WIRE COLOR	
1	24V DC	BROWN	
2	<b>0-10V</b> ANALOG CONTROL	WHITE	
3	DC GND	BLUE	
4	GLO	BLACK	
5	N/A	GRAY	

ICS 3 (I3 & I3S)

PIN (M12)	FUNCTION	COLOR
1	24V DC	BROWN
2	SHIELD	WHITE
3	DC GND	BLUE
4	PNP/ACTIVE HIGHTRIGGER	BLACK
5	<b>0-10V</b> ANALOG CONTROL	GRAY

# **Optional M12 Pinout**



MALE 5-POSITION

# Control Specs

For use with:
DCS Series
Controllers
Strobe/Continous

Controllers

#### C5 CONNECTOR

For use with:
Pulsar 320
High Power
Strobe Only
Controller

#### ICS 2 (IC)

In-line Continous Controller

Powered with: **24V Power Supply** 

#### ICS 3

In-line Strobe/ Continous Controller Default On Powered with: 24V Power Supply

#### ICS 3S (I3S)

In-line Strobe/ Continous Controller Default Off Powered with: 24V Power Supply

#### 24 VOLT

Flying/Tinned Leads

Powered with: **24V Power Supply** 

Note: Selecting a Q4 connection will result in 4 spot lights wired to 1 connector, each spot light operating on a single channel.

### Warranty Information

Every Advanced illumination, Inc. (Ai) product is thoroughly inspected and tested before leaving the factory. Products are warranted to be free of defects in workmanship and materials for a period of FIVE YEARS from the original date of purchase. Should a defect develop during this period, customers may return the complete product, freight prepaid, to one of Ai's distributors or to the Ai factory. All product warranty returns require a Return Merchandise Authorization (RMA) number which is obtained from Customer Service. The RMA number must be clearly marked on the outside of the package. Ai will inspect the unit, and if a defect is found will, at our option, repair or replace the product without charge. Ai disclaims liability for any implied warranties, including implied warranties of "merchantability" and "fitness for a specific purpose." For products under warranty that have since been discontinued, Ai will make an effort to replace with equivalent parts; for circumstances that do not allow for equivalent replacement, Ai reserves the right to repair or replace these products with an updated version. Ai cannot be held responsible for the unauthorized or inappropriate use of its products. Any unauthorized repair or modifications will result in a voided warranty.

No Liability for Consequential Damages: In no event shall Ai be liable for any consequential, special, incidental, or indirect damages of any kind arising from the sale or use of the products.

#### Electromagnetic Compatibility

This product was tested and complies with the regulatory requirements and limits for electromagnetic compatibility (EMC) as stated in the product specifications. These requirements and limits are designed to provide reasonable protection against harmful interference only when the product is operated in its intended industrial electromagnetic environment. To minimize the potential for electromagnetic interference or unacceptable performance degradation, install and use this product in strict accordance with the instructions in the product documentation.

#### Customer Service

For information on existing orders, or to make an order adjustment, contact us Monday through Friday 8:00 am to 5:00 pm ET or send an email to orders@advancedillumination.com.

### Company Information

#### **Advanced Illumination**

440 State Garage Road, Rochester, VT 05767

Phone: 802.767.3830 Fax: 802.767.2636

Email: info@advancedillumination.com

Web: advancedillumination.com

© 2021 Advanced illumination Inc. All rights reserved